
GE Enbrighten Z-Wave In-Wall Smart Toggle Switch 120/277V







Specifications

Power: 120/277VAC, 60Hz Signal frequency: 908.4/916MHz

Maximum load:

120VAC: 960W incandescent, 1/2HP motor 1800W (15A resistive) 277VAC: 1385W incandescent, 1/2HP motor 1800W (15A resistive) Range: Up to 150ft. from controller or closest Z-Wave device

Operating temperature: 32-104° F (0-40° C) Warranty: 2-year limited product warranty

Requires neutral wire. Switch must be mounted indoors

Design Features

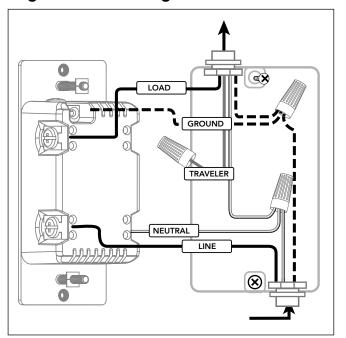
- $\cdot \ \mathsf{QuickFit^{TM}} \mathsf{Improved} \ \mathsf{components} \ \ \cdot \mathsf{Screw} \ \mathsf{terminal} \ \mathsf{installation} \ \mathsf{requires}$ reduce the housing depth by up to 20% compared to previous Z-Wave models and eliminated the need for heat tabs
- · SimpleWireTM Auto line-load sensing terminals support fast installation by detecting line and load wires and configuring the switch accordingly
- · Dual ground ports, which are offset to avoid switch box mounting screws, support daisy-chaining in multi-switch setups
- Turn the connected device ON/OFF manually or via Z-Wave hub or controller
- Remotely monitor with any mobile device*
- · Works with Google Assistant and Amazon Alexa (requires compatible hub*)
- · May be used in single-pole installation or with up to five GE-branded model 46200 Add-on Switches in 3, 4, 5 or 6-way wiring configurations
- · Works with all LED, CFL, incandescent and halogen bulbs
- Can be included in multiple groups and scenes
- · Uses the Z-Wave firmware update meta data command class for standardized firmware updates over the air
- Supports advanced configuration alternate exclusion, LED status

- wiring connections for Line (Hot), load, neutral and ground. Traveler wire required for multi-pole installation
- · Uses a standard toggle wall plate (wallplate not included)
- · New blue LED toggle backlight shows switch location or status with four setting options - always OFF, always ON, ON when load is OFF or ON when load is ON
- In-line traveler circuit protection
- · Z-Wave Plus certified

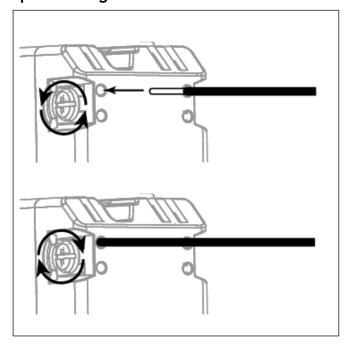
Z-Wave Plus with S2 Security and SmartStart Features

- \cdot Improved battery life and up to 50% greater wireless range
- · QR codes with unique, industry-standard secure key exchange to add a layer of 128-bit encryption
- Effortless device pairing to Z-Wave S2 and SmartStart certified gateways
- · Backward compatible with all generations of Z-Wave devices
- · 250% faster processor
- · 400% more memory
- · 50% more energy efficient
- · Supports wireless upgrades to future-proof your home

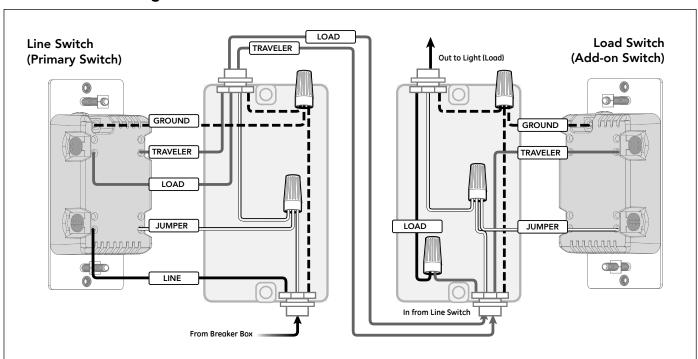
Single-Location Wiring



Space-Saving Screw Terminals



Multi-Location Wiring



Installation Recommendations:

- · Insert wire into port and tighten screw. Do not wrap wire around screw
- · Indoor installation only
- · Visit http://www.ezzwave.com/hubs for hub compatibility
- · Wallplates sold separately
- · Trilingual instruction manual English, French, Spanish



Device Configuration

Adding your device to a Z-Wave network

Once the hub is ready to add your smart switch, press up or down on the toggle.

To remove and reset the device

Once the controller is ready to remove your device, press up on the toggle.

S2 + SmartStart install

The controller's app will indicate if it has discovers the device. If prompted by the controller to enter the S2 security code, refer to the QR code/security number on the side of the box or the QR code Compliances, specifications and availability are label on the product. Enter the 5-digit code.



To return to factory defaults

Quickly press up on the toggle three times, then press down on the toggle three times.

Certifications & Compliances







subject to change without notice

Distributed by Jasco Products Company LLC 10 E. Memorial Rd., Oklahoma City, OK ©Jasco 2019

Light-Commercial Grade (120/277VAC)



43073 0-10V Smart Dimmer



43072 120/277V Smart Switch



43075 0-10V Smart Toggle Dimmer

Residential Grade (120VAC Only)



46199 Add-on Switch



46203 In-Wall **Smart Dimmer**



26931 In-Wall Smart Motion Switch



26933 In-Wall Smart Motion Dimmer Smart Outlet



14288 In-Wall



46200 Add-on Switch



46201 In-Wall Smart Dimmer



46202 In-Wall Smart Switch



46204 In-Wall Smart Dimmer



32563 Smart Door Sensor



34172 Portable Wireless Solo Scene Remote



34174 **Portable** Wireless Duo Scene Remote



34176 **Portable** Wireless Quad Scene Remote