
GE Z-Wave In-wall Toggle Smart Switch







Specifications

Power: 120VAC, 60Hz Signal Frequency: 908.4/916MHz

Maximum Load: 960W Incandescent, 1/2 HP Motor 1800W (15A Resistive)

Range: Up to 150 feet from controller or closest Z-Wave device

Operating Temperature: 32-104° F (0-40° C) Warranty: 2-year limited product warranty

Requires neutral wire. Switch must be mounted indoors

Design Features

- · QuickFit™ Improved components reduce the housing depth by up to 20 percent compared to previous Z-Wave models and eliminated the need for heat tabs
- · SimpleWireTM Auto line-load sensing terminals support fast installation by detecting line and load wires and configuring the switch accordingly Dual ground ports, which are offset to avoid switch box mounting screws, support daisy-chaining in multi-switch setups
- Turn the connected device On/Off manually or via Z-Wave hub or controller
- New blue LED backlit toggle (with 4 adjustable settings)
- Remotely monitor with any mobile device*
- · Works with Google and Alexa (requires compatible hub*)
- · May be used in single pole installation or with up to four GE model 12728 or 46200 Add-on switches in 3, 4, 5 or 6-way wiring configurations
- Works with all LED, CFL, halogen and incandescent bulbs
- · Can be Included in multiple Groups and Scenes
- · Utilizes the Z-Wave Firmware Update Meta Data command class for standardized firmware updates Over the Air

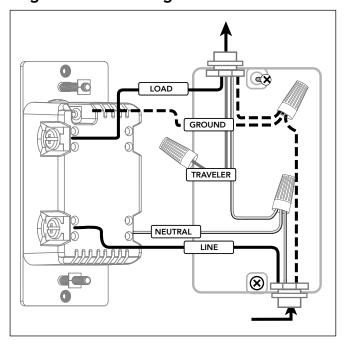
- · Supports Advanced Configuration; Alternate exclusion, LED status
- · Screw Terminal installation; requires wiring connections for Line (Hot), Load, Neutral, and Ground. Traveler wire required for multi pole installation
- · Uses a standard toggle wall plate (wall plate not included)
- LED status can be inverted manually changed to invert, always OFF and always ON
- · Inline traveler circuit protection
- · Z-Wave Plus Certified

Z-Wave Plus with S2 Security and SmartStart Features

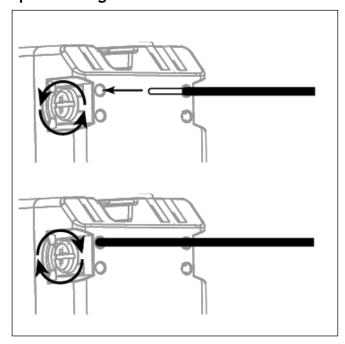
- · Improved battery life and up to 50 percent greater wireless range
- QR codes with unique, industry-standard secure key exchange to add a layer of 128-bit encryption
- Effortless device pairing to Z-Wave
 S2 and SmartStart certified gateways
- Backward compatible with all generations of Z-Wave devices
- · 250% faster processor
- \cdot 400% more memory
- · 50% more energy efficient
- · Supports wireless upgrades to future-proof your home
- Supports wireless upgrades to future-proof your home

* Requires Z-Wave hub or controller, functions may vary depending on brand.

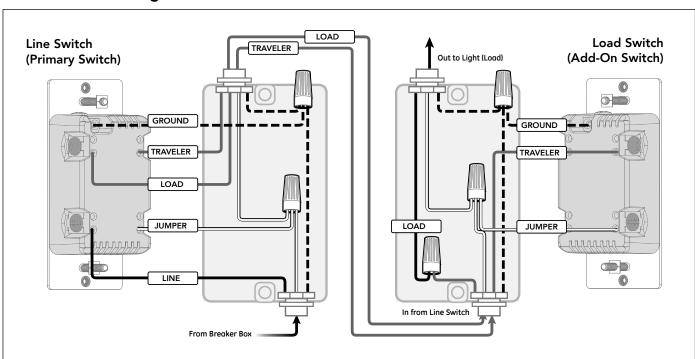
Single Location Wiring



Space-Saving Screw Terminals



Multi-Location Wiring



Installation Recommendations:

- · Insert wire into port and tighten screw. Do not wrap wire around screw
- · Indoor use only
- · Visit http://www.ezzwave.com/hubs for hub compatibility
- · Wallplates sold separately
- · Trilingual Instruction manual (English, French, Spanish)

Device Configuration

Adding your device to a Z-Wave network

Once the hub is ready to add your smart switch, press up or down on the smart toggle switch to add it in the network.

To remove and reset the device

Once the controller is ready to remove your device, press up or down on the smart toggle switch to remove it from the network.

S2 + SmartStart install

The controller's app will indicate if it has discovered the device. If prompted by the controller to enter the S2 security code, refer to the QR code/security number on the side of the box, or the QR code label on the product. Enter the 5-digit code.



To return to factory defaults

Quickly press up on the toggle 3 times, then press the down on the toggle 3 times.

Certifications & Compliances







Compliances, specifications and availability are subject to change without notice

Distributed by Jasco Products Company LLC 10 E. Memorial Rd., Oklahoma City, OK ©Jasco 2019

Related Products - GE Z-Wave In-Wall Smart Controls



46200 Add-On Switch



46204 In-Wall **Smart Dimmer**



26931 In-Wall Smart Motion Switch



26933 In-Wall Smart



14288 In-Wall Motion Dimmer Smart Outlet

Additional Toggle Color



14293 Light Almond Toggle Switch